


# **Product Guide**

Engineered to Keep Your Business Running





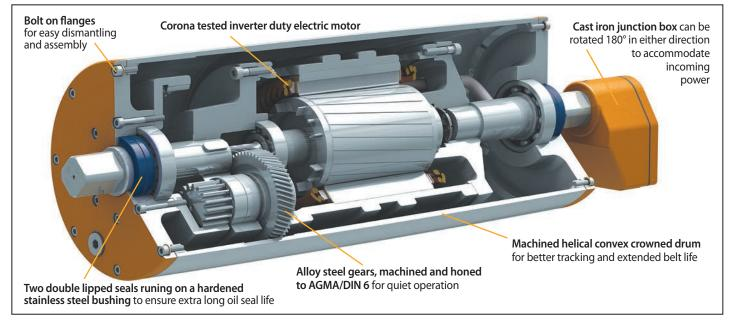
The Drum Motor
Design Benefits
Standard Features
Range of Available Standard Drum Motors
Optional Features
Design Types
Sanitary Series Drum Motor (SSVTM)
USDA Meat and Poultry Approved Drum Motors
Drum Motor with Sprockets (STM) - for Modular Type Belting
T2 Drum Motor (TMD)
Extremem Duty Drum Motors
Explosion Proof (MSHA Approved) Drum Motor14
Idler Roller (MAKT)
The Cross Drive (XD)
Energy and Cost Savings Analysis of Using a Drum Motor vs. A Conventional Belt Drive 16-17
Diagram A: Conveyor Driven by a Van der Graaf Drum Motor
Diagram B: Conveyor Driven by a Conventional Conveyor Drive
Graph 1: Energy Consumption Comparison
Graph 2: Energy Cost Comparison
Certifications
Drum Motor Specifications Worksheet





# THE DRUM MOTOR

The Van der Graaf Drum motor is a one component conveyor drive where the motor, gear reducer and all moving parts are enclosed inside the drum. The motor and gear reducer operate in a sealed oil bath ensuring proper lubrication and cooling. With no external motor, gear reducer, sprockets, chain or OSHA required chain guard, no external component maintenance is required. This reduces operating and maintenance cost, improves safety conditions and because it is completely sealed it can operate in extreme environmental conditions.



Standard drum motors (TM) are available in the following diameters: 4.0", 4.5", 5.0", 5.4", 6.5", 8.5", 112.5", 16.00" & 20.0"

The compact low profile design of the Van der Graaf drum motor provides space savings, efficiency and reliability with virtually no maintenance.

Standard drum motors are available in mild steel or stainless steel construction, in a wide range of diameter sizes, belt speeds, horsepower and face widths to suit broad range of applications. The electric motor is available in all voltages and frequency suitable for most applications.

The all stainless steel construction of the Van der Graaf Sanitary Series Drum Motors, is engineered specifically for the food industry. These industry specific design drum motors are able to withstand extreme pressure wash down using sanitizers without the need to shield sensitive components since the completely sealed drum motor has no external components to protect.



# **DESIGN BENEFITS**

# **Increase Operator Safety**

All external moving parts such as gearbox, chains, motor, chain guard and pillow block bearings that present safety hazards are eliminated.

#### Lower Energy and Operating Costs

Van der Graaf drum motors operate at 96% mechanical efficiency resulting in lower operating cost compared to conventional drives. The higher efficiency of the internal drive can result in energy savings of up to 30% over conventional exposed-drive conveyors.

#### **Reduce Noise Levels**

Our gears are manufactured using high quality alloy steel, machined and honed to AGMA/DIN 6 standards, reducing noise to minimal decibel levels which exceeds OSHA requirements for noise.

#### **Reduce Maintenance and Downtime**

Having no external moving components eliminates the need for continual chain adjustment and yearly maintenance. Our motors are virtually maintenance free, requiring only an oil change after 50,000 hours of operation, which can be performed without removing the drum motor from the conveyor.

#### **Enhance Space Utilization**

Low profile of the drum motor results in a streamline appearance and allows to fit more belt conveyor into less floor or overhead space. Allows higher density and multiple applications.

#### **High Pressure Wash down**

Extreme pressure wash down with sanitizer is easily performed without the need to shield sensitive components since the completely sealed drum motor has no external components to protect.





The drum motor houses all components internally, eliminating the need for external components like motor, gearbox, chain, chain guard and pillow block bearings. The drum motor rotates a gear module which transmits power to the outer rotating drum. Drum motor installation is quick and easy, requiring less time to install than exposed conveyor drives.



# **STANDARD FEATURES**

# **Cast Iron Components**


Every Van der Graaf drum motor utilizes cast-iron gear housing and motor flanges. By choosing cast iron over lighter cast aluminum components, the Van der Graaf drum motor is able to withstand greater levels of belt tension over typical motorized pulley designs.

# **Construction Material**

Drum motors are available in all mild steel and optional all stainless steel construction including end caps, shell, shafts and junction box.

# Power Hook-Up

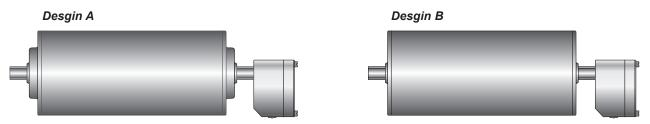
Junction box or cable entry type power hook-up connection is available as standard.



# Hub Design

Two hub designs are available as standard:

Design A - the bearing hubs extend beyond the shell. Design B - the bearing hubs are recessed to accommodate narrower conveyor frames while maintaining the same face width.



# Cooling

The drum motor is designed with all vital components, such as motor and gear reducer rotating in an oil bath, sealed and isolated from the environment. Temperature generated from the motor and gear reducer is transferred through the oil to the drum and dissipates on the belt.

# **Hermetic Sealing**

The drum motor incorporates high quality seals to ensure an oil leak free unit. Seals rotate on a hardened bushing to preserve seal life and extend durability. All Van der Graaf drum motors use a bolt-on design utilizing gaskets or 'O' rings.

# **High Quality Gears**

Our gears are manufactured using high alloy steel, machined and honed to AGMA/DIN6 standards, reducing noise to minimal decibel levels. Lower noise levels contribute to good working conditions and Van der Graaf units exceed OSHA low-noise requirements.



# **Electric Motors:**

All electric windings are manufactured to inverter duty standards with rating of 1600v Corona Inception Voltage (C.I.V.) and Class F insulation 155°C with optional Class H insulation 180°C for applications where high temperature operation is required. The drum motor can be supplied with a variety of voltages, frequencies and phase. This wire allows for the motors to be used in conjunction with variable frequency inverters. The magnet wire itself has the ability of withstanding voltage spikes of 7,700 volts.

# **Insulation Class**

Standard Van der Graaf motors have Class F insulation that allows a motor limiting temperature of 155°C. Class H is optional, which allows for a motor limiting temperature Class of 180°C. By providing a higher insulation Class, the electric motor is able to withstand a higher ambient operating temperature.

# Vacuum Pressure Impregnation (VPI)

One of the high longevity contributors to the electric motor is the method of impregnation. The highest industry standard for electric motor impregnation is through a process called *Vacuum Pressure Impregnation (VPI)*. This state-of-the-art method is only used in less than 10% of world's standard electric motor production and is primarily applied on extreme heavy duty applications. The VPI method is adopted as standard in all Van der Graaf electric motor designs. This process has helped the end-user to reduce electric motor failures substantially.

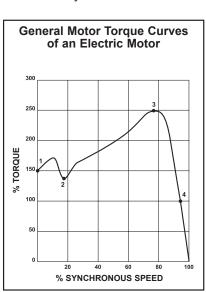
# Supply Voltage

The drum motor can be supplied in all standard voltage and all other nonstandard voltage and frequency for three phase or single phase applications.

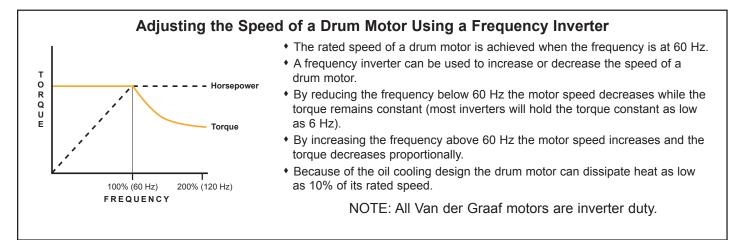
60 Hz	3 phase	600v 480v 240v
60 Hz	1 phase	120v 240v
50 Hz	3 phase	400v 220v
50 Hz	1 phase	220v

Motor torque is defined as follows:

- 1. Brake-away or starting torque
- 2. Minimum or "pull-up"
- 3. Breakdown or "pull-out"
- 4. Full load



This graph illustrates the typical start-up configuration and the general motor torque curves for Van der Graaf drum motors.





# RANGE OF AVAILABLE STANDARD DRUM MOTORS

DRUM MOTOR SERIES	DIAMETER (inches)	HORSEPOWER RANGE (hp)	SPEED◆ RANGE (ft./min.)	STANDARD FACE WIDTH** RANGE (inches)	
ТМ100В	4.0	0.11 - 0.25	7 - 409	10.24 to 45.67 +	
ТМ113В	4.5	0.11 - 0.5	8 - 1031	10.24 to 45.67 +	
TM127A/B	5.0	0.18 - 1.5	27 - 307	9.84 to 47.24 +	
TM138A/B	5.4	0.18 - 1.5	29 - 332	9.84 to 47.24 +	
TM160A/B	6.5	0.18 - 3.0	14 - 951	13.78 to 47.24 +	
TM215A/B	8.5	0.5 - 7.5	30 - 1111	16.73 to 47.24 +	
TM315A/B	12.5	1.5 - 15.0	60 - 1039	19.69 to 55.12 +	
TM400A/B	16.0	2.0 - 20.0	51 - 885	23.62 to 59.06 +	
TM500A60	20.0	2.0 - 20.0	64 - 1111	23.62 to 59.06 +	

# **EXTREME DUTY DRUM MOTORS SERIES**

TM500A75	20.0	15.0 - 50.0	184 - 750	33.46 to 66.93 +			
TM620A75	24.3	15.0 - 50.0	226 - 923	- 923 33.46 to 66.93 +			
TM630A100	24.3	30.0 - 75.0	236 - 915	37.40 to (Consult Van der Graaf)			
TM800A100	31.5	30.0 - 75.0	304 - 1181	37.40 to (Consult Van der Graaf)			
TM800A130	31.5	75.0 - 200.0	458 - 1077	55.12 to (Consult Van der Graaf)			

Speed of the drum motor is fixed. The values indicated are the maximum and minimum speeds. For a complete speed range consult your catalog.
 Some face widths are not available in all horsepowers. For minimum available face width refer to Drum Motor Catalog.
 NOTE: Other face widths available, please consult a Van der Graaf representative.



# **OPTIONAL FEATURES**

# All Stainless Steel

All units are available in all stainless steel construction, including end caps, shell, shafts and junction box.

# Non-Standard Length / Extra Long Face Width

Many combinations are available, please contact your Van der Graaf technical representative for details.

# Drum Motor with Electromagnetic Brake (RTM)

Available in the following diameters: 4.5", 5.0", 5.4", 6.5", 8.5" & 12.5"

The all-internal electromagnetic brake provides accurate and positive stopping engagement. The motor and all rotating components come to a complete stop when power is disengaged. When power is applied, the brake releases, allowing the motor to operate as designed. The RTM drum motor is bidirectional and ideal for cycles up to 40 starts and stops per minute. Typical applications include baggage handling, manufacturing and assembly lines, palletizing and packaging operations, among others.

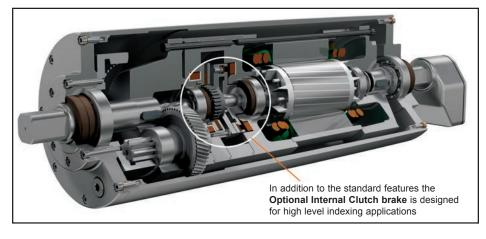
# Drum Motor with Clutch Brake (CBTM)

Available in the following diameters: 6.5" & 8.5"

The patented clutch brake drum motor provides maintenance-free operation in high indexing conveyor applications, up to 80 starts and stops per minute. The clutch brake allows the internal drum motor to run continuously and engages the drum only when conveyor movement is desired. High levels of conveyor drive indexing are often found in a wide variety

of applications, such as: baggage handling, manufacturing and assembly lines, document/package handling and palletizing and packaging operations, among others.

A drum motor equipped with the clutch brake eliminates the in-rush current that is a common cause of overloading the electric motor. Disengaging the clutch module allows the motor to continue running while the drum is stopped. The drive motor and clutch brake components are all housed within the drum and are bathed in oil.



# Drum Motor with Backstop (TB) and Manual Release Backstop (MRB) Device

TB available in the following diameters: 3.9", 4.5", 5.0", 6.5", 8.5", 12.5", 16.0", 20.0", 24.3" & 31.5" MRB available in the following diameters: 8.5", 12.5" & 16.0"

Standard incline conveyors utilize typical anti rollback devices know as bakstop (TB). They offer excellent rollack protection on conveyors designed to operate in the upward direction. However, at times it may be necessary to unload the conveyor belt, i.e. power outages, downstream backups, jams, etc. The patented Manual Release Backstop (MRB) can be easily disengaged allowing the belt to roll back for easy unloading; reduces the time and physical effort needed to reverse inclined conveyor direction. The MRB device has the ability to disengage an internal backstop allowing the drum motor drive to move freely in the reverse direction so that the belt can be unloaded. Drum motors with the MRB device can be implemented on both new and existing inclined conveyors.



# **Shell Crowns and Finishes**

The shell of the Van der Graaf drum motor is machined to convex crown approximately 1% of the diameter as standard in order to help track the belt more accurately. Available optional crown profiles listed below.

# **Tungsten Carbide**

Molten tungsten particles are embedded into the surface of the drum by using a thermo spray system resulting in a straight hard-faced coating from 65-68 Rc hardness. The shell is prepared with spiral pattern grooving to allow for debris release from the underside of the belt. The pattern is designed to facilitate slinging of accumulated debris. The finish has excellent wear resistance with a surface textures from 600 to 800 MS and typical thickness of 0.006-0.10 inches. Drum motor with the tungsten carbide option is highly recommended in slider bed conveyor applications in order to substantially improve belt traction without increasing the coefficient of friction.

On a slider bed conveyor where the head pulley does not have the tungsten carbide finish on the drum, is lagged with rubber for traction. Due to the constant wear of the rubber lagging, the rubber dust accumulates between the belt and the slider bed. This causes the coefficient of friction to increase on the belt, resulting in higher energy consumption. Since the rubber lagging on the head pulley does not wear evenly on the face of the drum, it causes the loss of the crown resulting to belt mistracking. The drum motor with the tungsten carbide option maintains the crown profile due to the hard surface, improves belt traction up to 40% and will not increase the coefficient of friction since there is no rubber lagging to wear off.

# **V-Grooves**

V-grooves are available on all Van der Graaf drum motors. The v-groove is machined into the shell for optimal tracking; single or multiple v-groove locations are available. If lagging is required, then a 1/4" maximum thickness is available to minimize chance of v-guide climb out.



V-GROOVE	2	K		Y	2	Z	Ø	ø
V-GROUVE	INCH	ММ	INCH	ММ	INCH	ММ		
Α	0.625	15.9	0.375	9.5	0.375	9.5	-	
В	0.75	19.1	0.375	9.5	0.5	12.7	-	
С	1.125	28.6	0.75	19.1	0.75	19.1	-	
K13	0.593	15.06	0.395	10.03	0.384	9.75	-	
0	0.409	10.4	-	-	0.27	6.9	44°	
3L	0.375	9.5	0.219	5.6	0.219	5.6	-	Z

# Lagging

Van der Graaf offers a complete line of hot bond urethane and rubber laggings. A variety of finishes are available in 1/8", 3/16" 1/4", 3/8", 1/2", 3/4" and 1" thickness. Non-standard thickness requirments are available upon request.

*Hot Bond lagging:* is a vulcanization process that cures rubber, wrapped to the desired thickness around the shell of the drum motor, under high-pressure and high-temperature. The result is a seamless, durable and tear resistant lagging.

*Urethane lagging:* is a two part ribbon flow cast method which pours liquid urethane directly on the drum. The urethane is then oven cured to produce an extremely durable seamless lagging with excellent adhesion.

Material	Available Profiles	Description
Rubber - Black	Smooth, C, D	Blend of Polystyrene Butadiene and Nitrile, 65 $\pm$ 5 Durometer Shore A, Hot vulcanized
Rubber - Millable Urethane*	Machined	90 ± 5 Durometer Shore A Machinable profile lagging, Hot vulcanized
Neoprene - Black	Smooth, C, D	Non standard offering. Available upon request.
Neoprene - White	Smooth, C, D	Non standard offering. Available upon request.
Urethane - Black	Smooth	Ribbon Flow (in-house process), Urethane for high wear-ability, 75 ± 5 Durometer Shore A
USDA/FDA - Blue Nitrile	Smooth, C, D	USDA & FDA approved, 60 ±- 5 Durometer Shore A, Hot vulcanized
USDA/FDA - White Nitrile	Smooth, C, D	USDA & FDA approved, 65 ± 5 Durometer Shore A, Hot vulcanized
USDA/FDA - White Urethane	Smooth	USDA & FDA approved, 65 ± 5 Durometer Shore A, Hot vulcanized
Slide Lagging	Moulded, C	1/2" Holtz Slide Lagging (Tack welded channels)
Ceramic	-	Customized Ceramic Lagging
Metal Tread Lagging	С	Welded on metal strips

\* = Ultra hard lagging material can be machined for typical sprocket profiles to drive plastic modular belting or thermoplastic type belting. Recessed tooth profiles elimiate the need for external sprockets and alignment concerns.

**C** = chevron (herringbone), **D** = diamond

# **GV** Thermal Overload Protection (GVTHERM)

Thermal overload protectors are bimetal type devices, imbedded into the motor windings (one per phase) to maintaining continuity under normal temperature conditions and are available for both Class F and H insulation. When temperature within the motor rises above 135°C for Class F and 165°C for Class H, the GVTHERM will trip, causing an open circuit between the respective GVTHERM leads.

# **Class H Insulation**

The optional Class H standards (180°C) is required for applications with ambient temperature of 125°F and higher. By providing a higher insulation Class, the electric motor is able to withstand a higher ambient operating temperature.

# "No Belt" (NB) Operation

No Belt design series drum motor is mandatory for applications without a full belt contact to the drum motor or using modular belt which do not have the ability to dissipate the heat generated by the drum motor.

The NB series drum motor should be specified when:

- a) the conveyor belt covers less than two thirds of the overall face width
- b) modular sprockets are attached to power modular belting
- c) no conveyor belt is used

Please contact your Van der Graaf representative for application assistance.



# **DESIGN TYPES**

**Sanitary Series Drum Motors (SSVTM) - USDA Approved** Available in the following diameters: 5.0", 5.4", 6.5" & 8.5"



The all stainless steel construction food approved SSV design drum motor incorporates a unique labyrinth sealing system. This allows the drum motor to be washed using up to 2,000psi\* wash down pressure, therefore preventing the possible build-up of bacteria like *listeria* and other contaminates. The high pressure wash down can be performed easily without the need to shield sensitive components as there are no external parts to protect. The patented labyrinth SSV sealing system also prevents water, chemicals or contaminates from penetrating the drum motor resulting in long and trouble free performance. The SSV drum motor is available with either stainless junction box or cable entry power hook-up.
\*Measured at any point 2 inches from the unit.
USDA Meat & Poultry Approved Drum Motors
Available as an ention on the SSV Series drives

Available as an option on the SSV Series drives. These units comply with the hygiene requirements by the United States Department of Agrigulture, for machinery used in meat and poultry processing.

**Drum Motor with Sprockets (STM) - for Modular Type Belting** Available in the following diameters: 4.0", 4.5", 5.0", 6.5", 8.5" & 12.5"

This drum motor design accommodates sprockets specifically designed to drive modular type belting, including thermoplastic types. Sprockets are attached to the drum using a patented positive drive rod. Sprockets can be fixed or allowed to float along the drum. The design minimizes product contamination areas and promotes a system that is easily cleaned under high pressure wash down.

As an alternative to drive sprockets, Van der Graaf has developed full faced "Profile Lagging". An ultra hard lagging material that is bonded to the shell and then machined for typical sprocket profiles to drive modular plastic and thermoplastic type belting. The advantage of recessing the tooth profile into the lagging results in full belt and tooth engagement.

**T2 Drum Motor (TMD) - Utilizing two electric motors and gear modules with the same diameter** Available in the following diameters: 5.0", 5.4", 6.5", 8.5", 12.5" & 16.0"

Applications where the drum motor needs to be low profile with higher than standard horsepower while maintaining typical operating speeds. Van der Graaf offers the T2 drum motor where two motors and gear modules are housed within one drum. This provides double the rated horsepower while maintaining a low profile and the designed belt speed.



Extreme Duty Drum Motors

Available in the following diameters: 20.0", 24.3" & 31.5"

Engineered to endure the demands of the bulk handling industry - from ship loading, to power generation, to surface and underground mining, the Van der Graaf extreme duty drum motor series are available from 50 to 200 hp. This durable design is entirely sealed from the most challenging work environments, providing a completely reliable, less complex and virtually maintenance-free belt drive solution.



# Explosion Proof (MSHA Approved) Drum Motor

Available up to a 50 hp motor and wide range of drum speeds to accommodate most mining & aggregate applications.

Explosion proof internally powered drum motors provides safe operation for driving belt conveyors in the mining industry. The motors allow high wall mining operators to reach coal seams as small as 3 feet in height. These motors may also be used in other applications that have potential for fire or explosion, such as: feed and grain, sugar mills and fertilizer plants, among others.




# Idler Roller (MAKT)

Specially designed for mining and aggregate and other applications encountering harsh and abrasive environmental conditions.

Idler Roller features:

- Triple cassette seal design for dust resistance.
- Heavy duty double roller bearings.
- Labyrinth cartridge protects the seal cavity from abrasive dust such as coal, gravel, etc..
- Oil scoops for circulating the oil and keep the bearings in a constant oil bath.
- Bolt on construction for easy bearing replacement.







# THE CROSS DRIVE™

Available in the following diameters: 6.5" & 8.5" (other diameters available upon request)

A unique conveyor drive that bridges the gap between an all enclosed hermetically sealed drum motor and an all exposed conventional drive. The Cross Drive™ design houses all vital components such as gears, bearings and seals, permanently lubricated within the drum and a standard external flange mount electric motor. The electric motor can now be simply removed by loosening four bolts.

# **DESIGN BENEFITS**

The Cross Drive™ design has all the benefits of the drum motor combined with the flexibility of an outboard standard flange mount electric motor for quick and easy removal and installation.

# Lower Energy & Operating Costs

The Cross Drive operates at 96% mechanical efficiency resulting in lower operating cost. The higher efficiency of the internal drive can result in energy savings of up to 30%.

# **Reduce Maintenance & Downtime**

Having no external moving components eliminates the need for continual chain adjustment and yearly maintenance. Our motors are virtually maintenance free, requiring only an oil change after 50,000 hours of operation, which can be performed without removing the drive from the conveyor.

#### **Increase Operator Safety**

Components that presents safety hazards such as gearbox, chains, chain guard and pillow block bearings are eliminated.

# **Enhance Space Utilization**

Smaller profile allows for higher density and multiple applications.

# **Reduce Noise Levels**

Our gears are manufactured using quality alloy steel, machined and honed to AGMA/DIN 6 standards, reducing noise to minimal decibel levels which exceeds OSHA requirements for noise.





ratings to choose from, the Cross Drive can be used in a wide variety of conveyor systems.



**SCOPE:** This is a comparative analysis concerning the energy consumption of a conventional conveyor with an electric motor, a gear reducer and a chain drive, and a conveyor driven by a Van der Graaf drum motor.

**HYPOTHESIS:** There will be considered that both conveyors, the conventional conveyor and the conveyor driven by Van der Graaf Drum Motor:

a) have the same rated output power,

Van der Graafina

- b) operate in the same environmental conditions (temperature, pressure, humidity, altitude),
- c) supplied power have the same parameters (phase number, line voltage, frequency),
- d) loaded at the same constant output power, equal by the rated output power, for the whole period of the considered operation time.

#### CALCULATIONS:

a) The conventional conveyor (index C from conventional) operates with a Baldor motor VM3615T, with rated output power 5 hp, (or 3730 W, rated speed 1750 rpm, rated voltage 3 x 460 V, rated frequency 60 Hz), a coupling, a right angle gear reducer with a gear ratio 20, and a chain drive with gear ratio 1.5. The electric motor has the rated efficiency 85.5%, the coupling has the efficiency 99%, the gear reducer is a right angle helical worm gear reducer with efficiency of 87% [6.5] and the chain drive has the efficiency 75%. (*Refer to page 17, Fig. B: Conveyor Driven by a Conventional Conveyor Drive*)

# The total efficiency of the Conventional Conveyor is:

#### $\eta_c$ = 0.855 x 0.99 x 0.87 x 0.75 = 0.552, or 55.2%.

The input power (index 1 for input and 2 for output) of the conventional conveyor is:

$$P_{1c} = P_{2c} / \eta_c = 3730/0.552 = 6757.25 \text{ W} \approx 6.757 \text{ kW}.$$

b) The conveyor (index M from drum motor) driven by a Van der Graaf Drum Motor is considered. It has the same rated output power as the conventional conveyor, 5 hp or 3730 W and contains an electric motor with rated efficiency 87% and a parallel-shaft gear reducer with efficiency 96%. (*Refer to page 17, Fig. A: Conveyor Driven by a Van der Graaf Drum Motor*)

# The total efficiency of the conveyor driven by Van der Graaf Drum Motor is:

# $\eta_{\rm M}$ = 0.87 x 0.96 = 0.835, or 83.5%.

The input power (1 for input and 2 for output) of the conveyor driven by Van der Graaf drum motor is:

 $P_{1M} = P_{2M} / \eta_M = 3730 / 0.835 = 4467 \text{ W} \approx 4.467 \text{ kW}.$ 

c) An operation time of both conveyors is determined taking into consideration that both conveyors work 8 hours shift, 2 shifts per day, 5 days per week, and 52 weeks per year,

t = 8 hours/shift x 2 shift/day x 5 days/week x 52 weeks/year = 4160 hours/year.

d) The electric energy consumed by the conventional conveyor, in the considered operation time, is determined by the product of the input active power and the operation time:

 $E_c = P_{1c} x t = 6.757 \text{ kW x 4160 hours/year} = 28109.12 \text{ kWh/yr} \approx 28109 \text{ kWh/yr}.$ 

e) The electric energy consumed by the conveyor driven by Van der Graaf Drum Motor, in the considered operation time, is similarly determined:

 $E_M = P_{1M} \times t = 4.467 \text{ kW} \times 4160 \text{ hours/year} = 18583 \text{ kWh/yr}.$ 

- f) An average price of the electric energy in USA is considered: p = 0.08 USD/kWh.
- g) The cost of the electric energy per year of the conventional conveyor will be calculated as the product between the consumed electric energy in the considered operation time and the specific price of the electric energy:

 $C_c = E_c \times p = 28109 \text{ kWh/yr} \times 0.08 \text{ USD/kWh} = 2248.72 \text{ USD/yr} \approx 2249 \text{ USD/yr}.$ 

- h) The cost of the electric energy per year of the conveyor driven by Van der Graaf drum motor will be similarly calculated:  $C_M = E_M \times p = 18583 \text{ kWh/yr} \times 0.08 \text{ USD/kWh} = 1486.64 \text{ USD/yr} \approx 1487 \text{ USD/yr}.$
- i) The energy saving per year of the higher efficient conveyor, respectively of the conveyor driven by Van der Graaf drum motor, is determined as a difference between the consumed energy of the conventional conveyor and the consumed energy of the conveyor driven by Van der Graaf drum motor, in the considered operation time of one

year period: (Refer to page 17, Graph 1: Energy Consumption Comparison)

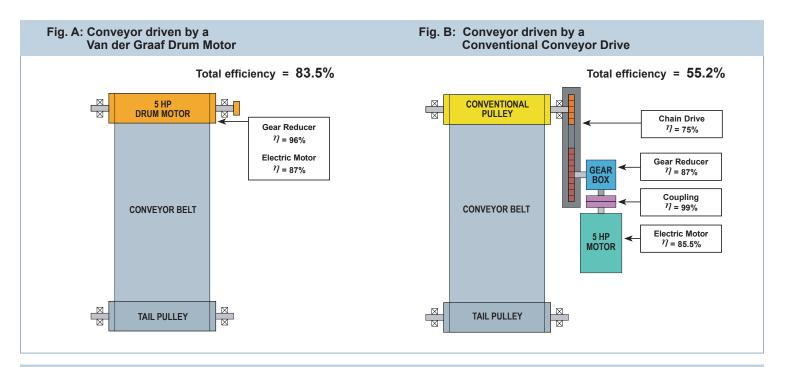
 $ES = E_{C} - E_{M} = 28109 \text{ kWh/yr} - 18583 \text{ kWh/yr} = 9562 \text{ kWh/yr}.$ 

j) The cost saving per year of the higher efficient conveyor, respectively of the conveyor with Van der Graaf drum motor, is determined as a difference between the cost of the consumed energy of the conventional conveyor and the cost of the consumed energy of the conveyor driven by Van der Graaf drum motor, in the considered operation time of one year period: (Graph 2: Energy Cost Comparison)

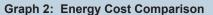
 $CS = C_{C} - C_{M} = 2249 USD/yr - 1487 USD/yr = 762 USD/yr.$ 

# ENERGY COST SAVING WITH CONVEYOR DRIVEN BY VAN DER GRAAF DRUM MOTOR IS 762 USD/YEAR

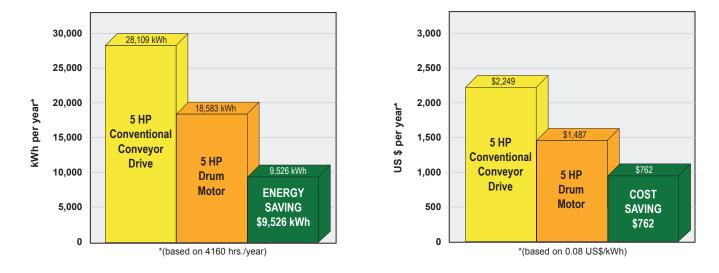
NOTE: If the cost of energy of the conventional conveyor is considered 100%, than the cost of energy of the conveyor driven by Van der Graaf Drum Motor is 66% and the cost savings with the Van der Graaf Drum Motor is 34%.



Graph 1: Energy Consumption Comparison



L Van der Graaj





# CERTIFICATIONS

# CSA & UL

Van der Graaf drum motors are approved by the Canadian Standards Association (CSA) and listed by Underwriters Laboratories (UL) to operate in hazardous locations Class II Group E, F & G.

Class II, Groups E, F & G allow for operation under hazardous locations, as defined in the National Electrical Code and meets the following application requirements:

CSA STC22.2 No 25-1966: Enclosures for use in Class II, Group E, F & G hazardous locations

CAN/CSA-C22.2 No 94-M91: Special purpose enclosures

CAN/CSA-C22.2 No 100-95: Motors and generators

UL Std No 50 (Edition 10): Enclosures for electric equipment

UL Std No 674: Electrical motors and generators for use in hazardous locations: Class II - Groups G & G

UL 1604: Electrical equipment for use in hazardous (Classified) locations: Class I, II & III

UL 1836: Electric motor and generator for use in hazardous (Classified) locations: Class I & II, Division 2

# NEMA

The Van der Graaf drum motor meets NEMA Type 9 enclosure properties:

Type 9 enclosures are intended for indoor use in locations classified as Class II, Groups E, F, & G. Type 9 enclosures are designed to be capable of preventing the entrance of dust. Enclosed heat generating devices are designed not to cause external surfaces to reach temperatures capable of igniting or discoloring dust on the enclosure or igniting dust - air mixtures in the surrounding atmosphere. Enclosures are designed to meet dust penetration and temperature design tests and aging of gaskets.

# **IP (Ingress Protection) RATING**

All Van der Graaf drum motors comply with IP 66 & 68. Degree of protection provided by Integral design of rotating electrical machines (IP) code, as classified by International Electrotechnical Commission (CEI, IEC) Standard IEC 60034-5, Fourth edition 2066-12.

# **MSHA**

The Van der Graaf TM315A60 drum motor is approved by U.S. Department of Labor, Mine Safety and Health Administration (MSHA) CFR 30 Sub-part J for Electric Motor assemblies intended for use in approved equipment in underground mines.

# CANMET

Van der Graaf TM315A60 complies with the relevant provisions of Canadian Standards Association Standard C22.2 No.30 - M1984 "Explosion Proof Enclosures for use in Class I Hazardous Locations", gaseous mines category and C22.2 No. 145 - M1986 "Motors and Generators for use in Hazardous Locations" gaseous mines category.

# **USDA -AMS**

Compliance with NSF/ANSI/3-A 14159-1-2002 Hygiene requirements for the design of meat and poultry processing equipment.

# CE

All Van der Graaf drum motors comply with the regulations of the European Norm EN 60204-1 (Electrical equipment of industrial machines. General requirements).




Hub Design A
—Hub Design B ————
nub besign b
BFR

\*Shaft length (SL) and between frame rail (BFR) dimensions will be assumed standard *(refer to Drum Motor catalog for standard values)* unless otherwise specified.

All units will be quoted as standard with crowned face width and juction box unless otherwise specified. Keeping standard dimensions will keep prices and lead times down.

-Notes		
		·



Van der Graaf has provided solutions to the material handling industry for over half a century. By making consistent investments in factory automation over the years, Van der Graaf continues as the leading global supplier of conveyor belt drives for a broad range of industries. Whether it's an explosion-proof motor for driving coal mine conveyor belts or sanitary drives in a food processing plant, Van der Graaf has innovative designs to solve application challenges.

Van der Graaf has adhered to a simple principle: design a superior product to meet customer needs in a changing marketplace.

Van der Graaf offers outstanding application engineering and customer service for high quality products and years of low maintenance performance. Our products and people are trusted around the world for reliable performance and personal service.

Van der Graaf Inc.

Tel: 905 793-8100 Toll Free: 1 888 326-1476 Fax: 905 793-8129

Technical Support & Service 1-866-595-3292

E-mail: info@vandergraaf.com Website: www.vandergraaf.com