HabasitLINK® Straight 1" Pitch Belting M2533 Flush Grid 1"




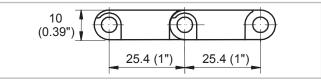
Description

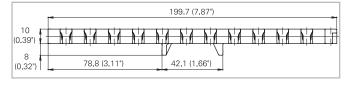
- 35% open area; 60% open contact area; largest opening 5.5x7 mm (0.22"x0.28")
- Excellent for cooling and draining
- Open hinge
- Food approved materials available
- Rod diameter 5 mm (0.2")
- "Open window" sprockets

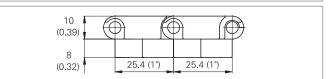
Available accessories

- Flights
- Sideguards
- Hold down devices
- GripTop modules
- Tab modules with 2 tabs (Code: T2)









Belt data

Belt material		PP	PE	PC	M	PA +US	PA	
Rod material		PP PE PP				PA		
Nominal tensile strength F' _N straight run	N/m	14000	8000	18000	24700	20000	20000	
	lb/ft	<i>959</i>	<i>548</i>	<i>1233</i>	<i>1692</i>	<i>1370</i>	<i>1370</i>	
Temperature range	°C	5 - 105	-70 - 65	5 - 93	-40 - 93	-46 - 118	-46 - 130	
	<i>°F</i>	40 - <i>220</i>	-94 - <i>150</i>	40 - <i>200</i>	-40 - <i>200</i>	-50 - <i>245</i>	-50 - <i>266</i>	
Temperature maximum (short-term)	°C <i>°F</i>					135 <i>275</i>	160 <i>320</i>	
Belt weight m _B	kg/m²	4.6	5.1	7.1	7.1	5.6	5.6	
	<i>lb/sqft</i>	<i>0.94</i>	1.04	1.45	1.45	1.15	1.15	

Diameter of idling rollers (minimum)		е	ers (minimum)		for gravity center drive ers mum)	elevators w guards or	ng radius for vithout side- hold down minimum)	Backbending radius for elevators with sideguards or hold down devices (minimum)		
mm	inch	mm	inch	mm	inch	mm	inch	mm	inch	
40	1.6	50	2	100	4	150	6	250	10	

Use the largest possible backbending radius for elevators with side guards or hold down devices.

Standard range of belt widths b

mm (nom.)	150	200	250	300	350	400	450	500	550	600	650	700	750	800	etc.
inch (nom.)	6	8	10	12	14	16	18	20	22	24	26	28	30	32	etc.

Real belt widths are in most cases 0.1% to 0.3% smaller.

Standard belt widths in increments of 50 mm (2"). Non-standard widths are offered in increments of 16.66 mm (0.66"). Smallest possible width 83.4 mm (3.25").

HabasitLINK® Straight 1" Pitch Belting M2533 Flush Grid 1"



For detailed material properties refer to the HabasitLINK® Engineering Guidelines or contact your Habasit representative.

The nominal tensile strength is valid for 23 °C (73 °F). The admissible tensile force depends on the operating temperature near the drive sprockets. Within the temperature range allowed, the admissible tensile force may vary from 100% to 20% of the nominal tensile strength. For detailed information and correct calculation of effective tensile force refer to the Calculation Guide in the HabasitLINK® Engineering Guidelines.

Belt data for special belt materials

Belt material		PBT	+FR	PP -	+FR	PA +GF	PA +HT	ST
Rod material		PP	PA	PP	PA			
Sprocket material (1)			Stan	dard	ST			
Belt width			Stan	dard	see table			
Flammability classification UL 9	. 94 ⁽²⁾ V0 HB					B	V0	
Flammability classification ISO	у	es		n	0	yes		
Nominal tensile strength F' _N straight run	N/m lb/ft	14000 <i>959</i>	15000 <i>1027</i>	9000 <i>617</i>	9000 <i>617</i>	20000 <i>1370</i>	20000 <i>1370</i>	10000 <i>685</i>
Temperature range °C °F		5 - 105 40 - <i>220</i>	-40 - 130 -40 - <i>266</i>	5 - 105 40 - <i>220</i>	5 - 105 40 - <i>220</i>	0 - 145 32 - <i>293</i>	0 - 170 32 - <i>338</i>	0 - 200 32 - <i>392</i>
Temperature maximum (short-term) °C			150 <i>302</i>			175 <i>347</i>	200 <i>392</i>	240 <i>464</i>
Belt weight m _B	kg/m² <i>lb/sqft</i>	7.6 1.56	7.6 1.56	5.6 1.15	5.6 1.15	7.7 1.54	7.7 1.54	8.7 1.78

⁽¹⁾ In most cases standard sprockets are suitable. Depending on the application requirements it may be necessary to select a different sprocket material like Polyamide, Polyurethane or Polypropylene. For Polyamide +HT, Polyamide +GF and Super High Temperature belt materials it is recommended to use sprockets of the Super High Temperature material.

Belt width for Polyamide +GF, Polyamide +HT and Super High Temperature material

mm (nom.)	50.5	101.0	151.5	202.0	252.5	303.0	353.5	404.0	454.5	505.0	555.5	606.0	etc.
inch (nom.)	1.99	3.98	5.96	7.95	9.94	11.93	13.92	15.90	17.89	19.88	21.87	23.86	etc.

Real belt widths are in most cases 0.1% to 0.3% smaller.

Dimension change due to moisture

For Polyamide the dimension change due to moisture adsorption needs to be considered. For detailed information refer to the Calculation Guide in the HabasitLINK® Engineering Guidelines.

Dimension change due to temperature

For detailed information and correct calculation of length and width at varying temperature refer to the Calculation Guide in the HabasitLINK® Engineering Guidelines.

The nominal tensile strength is valid for 23 °C (73 °F). The admissible tensile force depends on the operating temperature near the drive sprockets. Within the temperature range allowed, the admissible tensile force may vary from 100% to 20% of the nominal tensile strength. For detailed information and correct calculation of effective tensile force refer to the Calculation Guide in the HabasitLINK® Engineering Guidelines.

Product liability, application considerations

If the proper selection and application of Habasit products are not recommended by an authorized Habasit sales specialist, the selection and application of Habasit products, including the related area of product safety, are the responsibility of the customer.

All indications / information are recommendations and believed to be reliable, but no representations, guarantees, or warranties of any kind are made as to their accuracy or suitability for particular applications. The data provided herein are based on laboratory work with small-scale test equipment, running at standard conditions, and do not necessarily match product performance in industrial use. New knowledge and experiences can lead to modifications and changes within a short time without prior notice.

BECAUSE CONDITIONS OF USE ARE OUTSIDE OF HABASIT'S AND ITS AFFILIATED COMPANIES CONTROL, WE CANNOT ASSUME ANY LIABILITY CONCERNING THE SUITABILITY AND PROCESS ABILITY OF THE PRODUCTS MENTIONED HEREIN. THIS ALSO APPLIES TO PROCESS RESULTS / OUTPUT / MANUFACTURING GOODS AS WELL AS TO POSSIBLE DEFECTS, DAMAGES, CONSEQUENTIAL DAMAGES, AND FURTHER-REACHING CONSEQUENCES.

⁽²⁾ Flammability classification UL 94 and ISO 340 see Glossary in the HabasitLINK® Engineering Guidelines.